2RYIOLIMPLANTATION!!



Associate Professor of Ophthalmology


Head of Cornea & Refractive Unit - Al-Azhar University











NO FINANCIAL INTEREST



2ry IOL implantation

Indications:

Aphakia; 1ry or 2ry

Loss of Capsular support Intraop.

Types & Techniques:

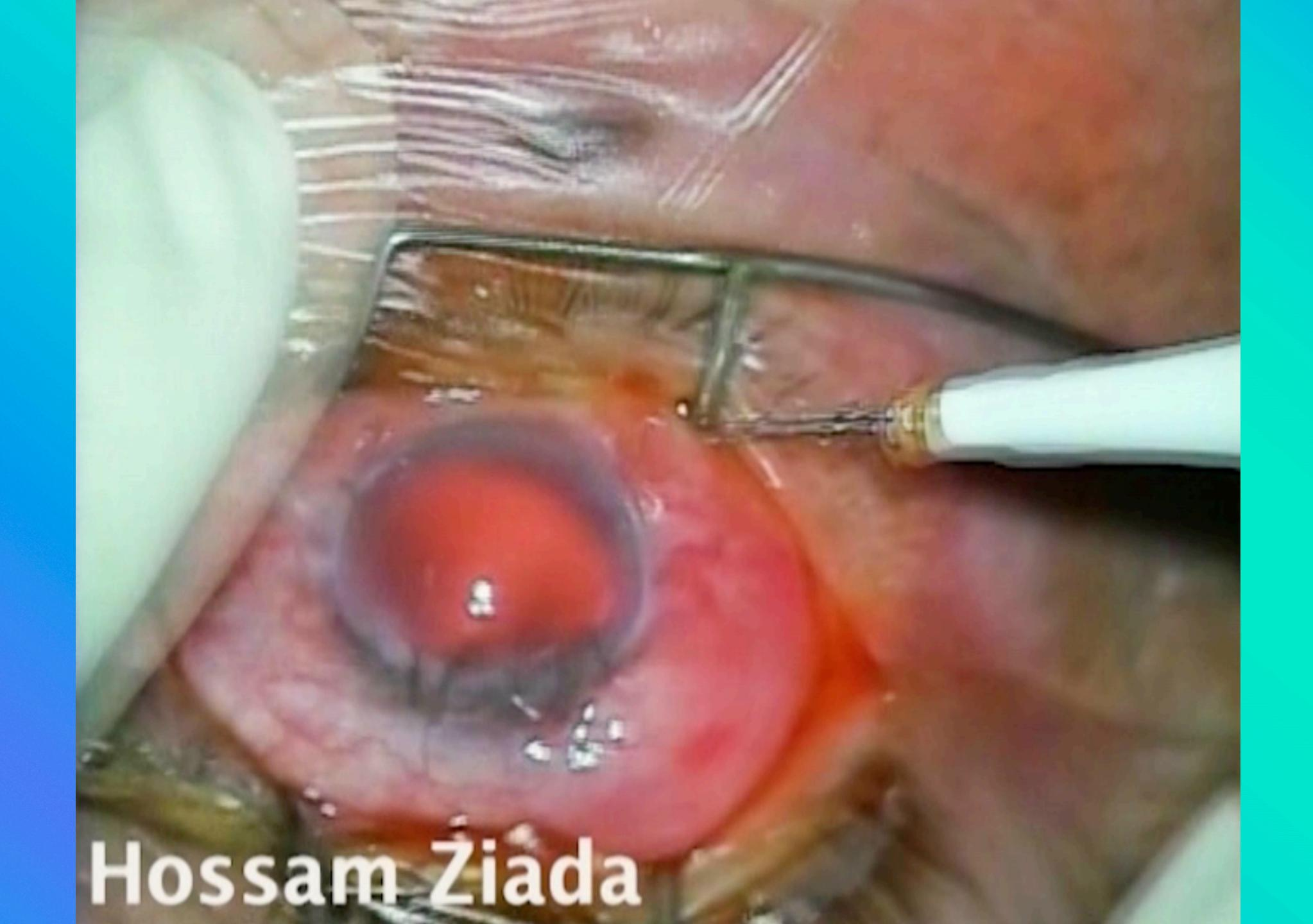
AC-IOL

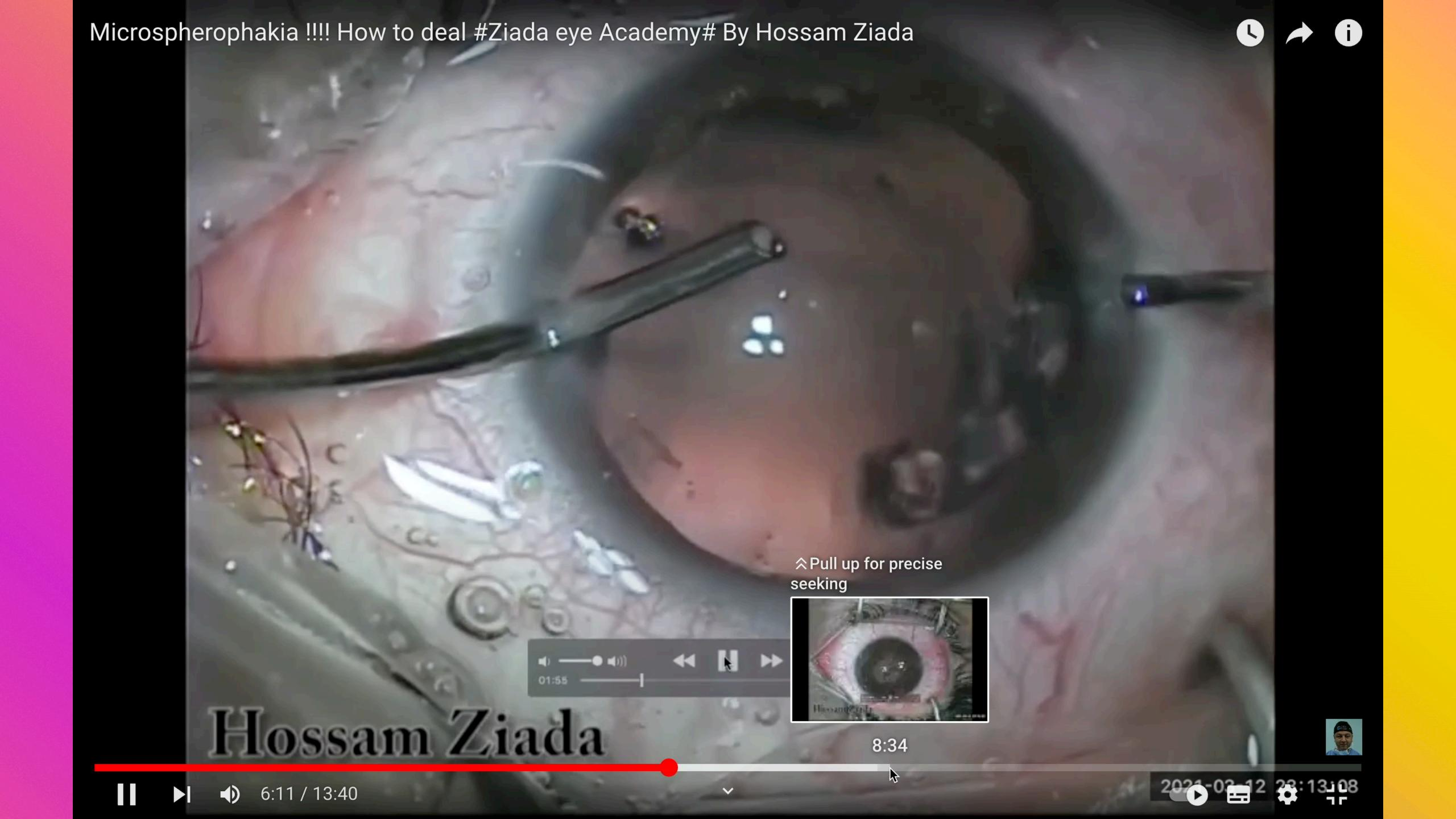
PCIOL

Capsular Rim= Silcus supported IOL (PMMA or 3-piece)

1 or 2 point Scleral fixation (classic & modified)

Iris-fixated IOL





HOME MESSAGES

- 2ry IOL implantation is not that easy procedure as expected.
- Do the technique you know, the technique you mastered.
- Avoid scleral fixation techniques in thin week sclera.
- AC-IOL (angle-supported) is not a safe technique (it could be the easier), but makes a lot of late troubles.
- If u expect capsular or bag-related problems, it is better to arrange for an aided IOL implantation in the same session... at the same time, don't be hurry to do if not optimal moment... it's not a shame to leave ur patient aphasic for an ideal well-planned 2nd session.



Thank you

ALFABRIMO
Brimonidine Tartrate 2 mg/ml

INTERNATIONAL CONGRESS OF THE

EGYPTIAN OPHTHALMOLOGICAL SOCIETY

E052023

Pharm Carboxy Methyl Sodium 0.5%

Pharmo

Prednisolone Acet

